GX-271 Oligo Purification System: Streamlined Purification of Assay-Ready Oligonucleotides by Automated HPLC



APPLICATION NOTE AN1008

APPLICATION BENEFITS

Custom manufactured oligonucleotides require additional purification steps after synthesis to separate the full-length products from contaminants such as truncated sequences, base protecting groups, and other impurities. Efficient purification of oligonucleotides, of different lengths and at different production scales, presents a manufacturing challenge.

SOLUTIONS

The GX-271 Oligo Purification System, configured with automated preparative and analytical HPLC capabilities, can be used to isolate, analyze, and desalt reagent-grade oligonucleotides in one continuous run. On-board fraction analysis during runs enables on-the-fly sample addition resulting in no downtime on the instrument. Built-in error handling conditions at various stages of the process prevent sample loss and assure full walk-away capabilities.

LAINE STEWART, LUKE ROENNEBURG, AND KAREN KLEMAN | GILSON, INC., MIDDLETON, WI CHRIS SHERRILL | LUMINEX CORP., MADISON, WI

ABSTRACT

Oligonucleotides must be of high purity when used in molecular biology applications, but efficient purification over a large range of production scales is challenging. The Gilson GX-271 Oligonucleotide Purification System provides a versatile solution for continuous separation, analysis, and desalting of oligonucleotides.

INTRODUCTION

Oligonucleotides are crucial components in many molecular biology techniques, such as qPCR, next generation sequencing (NGS), and microarray analysis and also have applications as therapeutics.1 These custom manufactured compounds require additional purification steps after large scale synthesis. The full-length products must be separated from truncated sequences, inhibiting salts, and base protecting groups. Efficient purification of oligonucleotides, of different lengths and at different production scales, presents a manufacturing challenge.

To overcome these challenges, Gilson has developed a single liquid handling platform configured with automated preparative and analytical HPLC capabilities that can be used to isolate, analyze, and desalt reagent-grade oligonucleotides in one continuous run.

"...a single liquid handling platform [...] used to isolate, analyze, and desalt reagent-grade oligonucleotides in one continuous run."



Figure 1
GX-271 Oligo Purification System



MATERIALS AND METHODS

All solvents used for chromatography were HPLC grade. Gilson TRILUTION® LC software was used to control instrumentation during the purification process.

Crude synthetic oligonucleotides were injected onto a preparative ion-exchange column. Small samples of selected column fractions were reinjected to confirm identity. Fractions with established identities were desalted with a size-exclusion desalting column.

Samples and Reagents

Crude synthetic oligonucleotides were used as-is following laboratory synthesis.

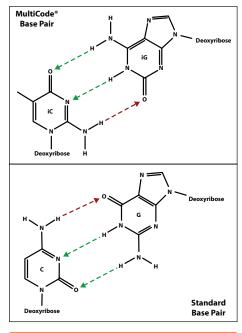


Figure 2 Luminex MultiCode® Technology

Instrumentation

PREPARATIVE	
Liquid Handler	GX-271 Liquid Handler with Two GX Direct Injection Modules
Mobile Phase Pumps	322 HPLC Pump with H2 Heads
Detector	159 UV/VIS Detector with 0.5 mm Flow Cell
Switching Valves	VALVEMATE® II Valve Actuators

ANALYTICAL	
Liquid Handler	GX-271 Liquid Handler with Two GX Direct Injection Modules
Mobile Phase Pumps	322 HPLC Pump with H2 Heads
Detector	159 UV-VIS Detector with 10 mm Flow Cell
Switching Valves	VALVEMATE II Valve Actuators
DESALTING	
Liquid Handler	GX-271 Liquid Handler with Two GX Direct Injection Modules
Liquid Handler Mobile Phase Pumps	
	Two GX Direct Injection Modules

Chromatography Methods

PREPARATIVE METHOD		
Column	Tosoh SuperQ Column, 10 x 200 mm	
Mobile Phase	A = 20% ACN, NaPO4, pH8.5 B = A + 1M NaBr	
Gradient	0-9.95 min: 100% A 9.95-19.9 min: 100% A to 100% B 19.9-20 min: 10% A/90% B 20-119.90 min: 10% A/90% B to 35% A/65% B 119.9-120 min: 35% A/65% B 120-130 min: 35% A/65% B to 100% B 130-140 min: 100% B 140-141 min: 100% B to 100% A	
Flow Rate	5 mL/min	
Injection Volume	Variable; set at run time	
Fraction Collection Settings	Conditional fraction collection by peak level; variable; set at run time	

ANALYTICAL METHOD	
Column	Dionex DNAPac PA-200
Mobile Phase	A = 20% ACN, NaPO4, pH11 B = A + 1M NaBr
Gradient	0-2.90 min: 15% A/85% B 2.9-13 min: 15% A/85% B to 50% A/50% B 13-13.1 min: 50% A/50% B 13.1-14 min: 50% A/50% B to 100% B 14-16 min: 100% B 16-16.95 min: 100% B to 15% A/85% B 16.95-25 min: 15% A/85% B
Flow Rate	1 mL/min
Injection Volume	Variable; set at run time

RESULTS AND DISCUSSION

The GX-271 Oligo Purification System is configured with both analytical and preparative injection ports, selection valves to accommodate different size chromatography columns, and with the ability to vary the sample load volume. To illustrate the capabilities of this system, we will walk through an example purification. Crude synthetic oligonucleotides (8–40 mers) were first injected onto a preparative reverse phase or ion exchange HPLC column and peaks were collected via conditional fraction collection. That is, fractions were automatically collected by the instrumentation when the Abs260 slope met the criteria established in the method. This is shown in Figure 3.

...TRILUTION® LC software facilitated seamless exchange of preparative and analytic methods without manual intervention The instrumentation then removed small samples from the tubes that contained fractions and injected them directly onto a reverse phase or anion exchange analytical column to confirm oligonucleotide size and purity (Figure 4 on page 4). In the final purification step, fractions that passed the previous size and purity test were automatically injected onto a size-exclusion desalting column, achieving >90% oligonucleotide purity. Effective salt removal was confirmed by in-line UV and conductivity monitoring.

Modular and flexible programming in the TRILUTION LC software facilitated seamless exchange of preparative and analytic methods without manual intervention. On-board fraction analysis during runs enabled the loading of sample lists for subsequent runs, resulting in no downtime on the instrument. Additionally, built-in error handling conditions at various stages of the process prevented sample loss and allowed for fully automated, unattended operation. In the event of an error, the run can be stopped entirely or another method can be executed to enable sample recovery.

The versatility of the GX-271 Oligo Purification System permitted continuous sample injection, collection, reinjection, fraction pooling, and desalting on an automated platform, providing bulk purified oligonucleotides as the end product for use in molecular biology applications.

The GX-271 Oligo Purification System makes use of the VERITY® 1810 Conductivity and pH Monitor to observe salt concentrations. This state-of-the-art instrument is capable of monitoring salt concentrations over a large dynamic range with a rapid response time in biological purifications, and is also equipped with pH monitoring capabilities. Figure 5 on page 4 shows an example of phosphate buffer gradient data collected with the VERITY 1810 Conductivity and pH Monitor.

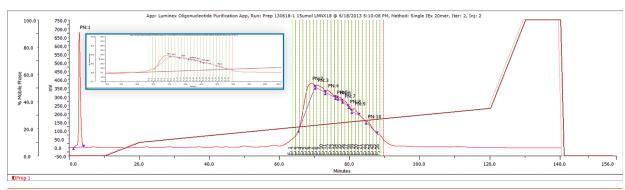


Figure 3
Pilot Scale Purification of 20 mer Oligonucleotide.

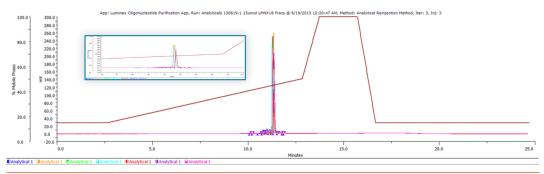


Figure 4
Analytic Verification of 20 mer Oligonucleotide

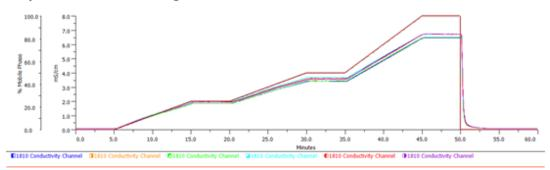


Figure 5
Phosphate Buffer Gradient Monitoring with the VERITY® 1810 Conductivity and pH Monitor

REFERENCES

1. Bonilla, Jose V., and G. Susan Srivasta, eds. Handbook of Analysis of Oligonucleotides and Related Products. CRC Press, 2011.

ACKNOWLEDGMENTS

The oligonucleotide purification work was carried out by Luminex; Madison, WI. The VERITY® 1810 Conductivity and pH Monitor work was carried out by Gilson, Inc.; Middleton, WI.

CONCLUSIONS

The challenge of purifying a range of oligonucleotides (8–40 mers) in various injection volumes (up to 1.5L) on different chromatography columns is overcome by the modularity of the Gilson instrumentation and the flexibility of the TRILUTION® LC software.

The versatility of the GX-271 Oligo Purification System and TRILUTION LC software permit easy switching between hardware components and columns accommodating sequential preparative HPLC, analytical HPLC, and large-scale desalting functionalities on one system.

On-board fraction analysis during runs enables on-the-fly sample addition resulting in no down-time on the instrument.

Built-in error handling conditions at various stages of the process prevent sample loss and assure full walk-away capabilities.

Continuous sample injection, collection, reinjection, fraction pooling, and desalting on a single automated platform improves manufacturing efficiencies of oligonucleotides used in molecular biology applications.

Trademarks

All product and company names are trademarks $^{\text{\tiny{M}}}$ or registered $^{\text{\tiny{B}}}$ trademarks of their respective holders. Use of the trademark(s) in this document does not imply any affiliation with or endorsements by the trademark holder(s).

MultiCode® is a registered trademark of Luminex.

Gilson, Inc.

3000 Parmenter Street • PO Box 620027 • Middleton, WI 53562 USA Tel: 608-836-1551 or 800-445-7661 • F 608-831-4451

Gilson S.A.S.